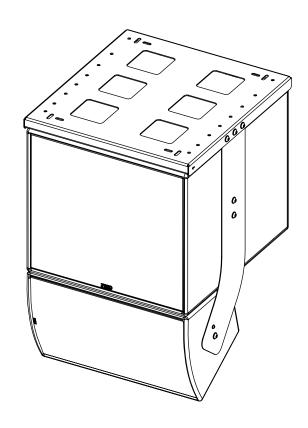
VNI-HCPL600

DP6792 - 01d - DI

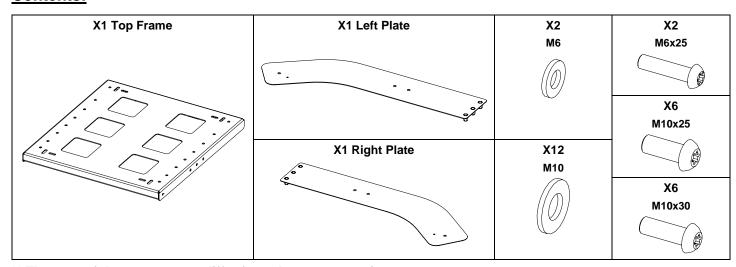




Coupler ePS12 – eLS18



Contents:



** The type of the screws may differ from the representation

Weight: 17 kg / 37.4 lb

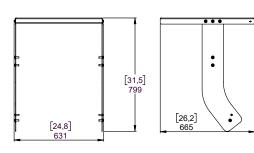


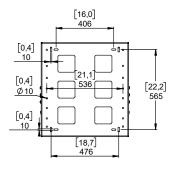
- Read this document before using.
- Keep this document.
- Observe all warnings and cautions.





Dimensions





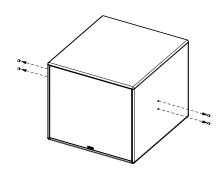
Warnings

Ensure that the mounting location and fasteners can support at least 4 times the weight of all the installed cabinets, auxiliary equipment and cables.

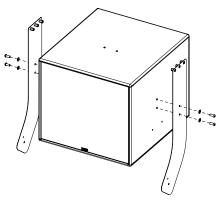
Use only the provided screws (thread lock coated) and accessories.

Assembly

Remove the screws on both sides.

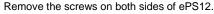


Assemble the Plates on each side of eLS18 using the M10x25 screws.

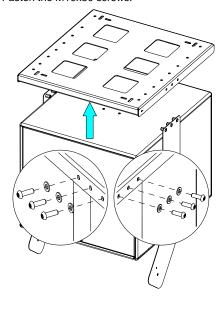


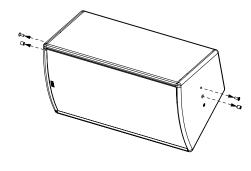
Place the assembly below the frame plate. Pay attention to the mounting direction, see the mark on the top frame.

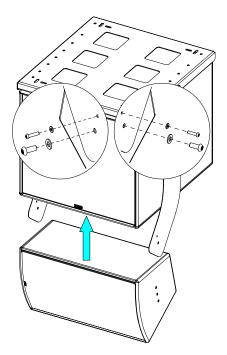
Fasten the M10x30 screws.



Place ePS12, fasten with M10x25 and M6x25 screws.







Hole*	1	2	3	4	5	6	7	8
Angle (+/- 1°)	+28	+20	+12	+3	-6	-16	-26	-39

*Hole from the front of the cabinet

- . NEXO cannot accept responsibility for accidents caused by any factor other than defects in this product itself.
- Please check the web site <u>nexo-sa.com</u> for the latest update.



- Read this document before using.
- Keep this document.
- Observe all warnings and cautions.



