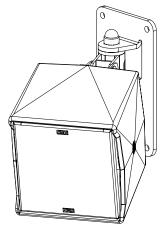
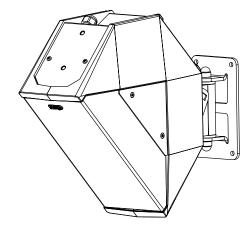


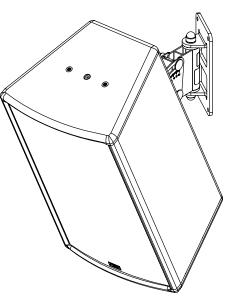
Speaker Wall mount – 15kg max – 0° to 30°

INDOOR USE: VNI-WM01 (black) / VNI-WM01-PW (white)

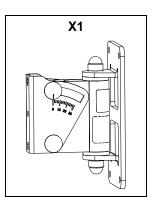
OUTDOOR USE: VNI-WM01-OU (black) / VNI-WM01-PW-OU (white)







Contents:

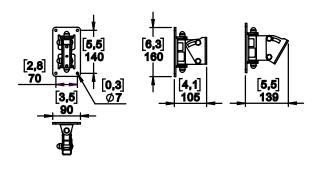


Weight: 0.5 kg / 1.1 lb



- Read this document before using.
- Keep this document.
- Observe all warnings and cautions.





Safety Notes:

Max load capacity: 15kg / 33lb.

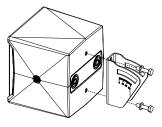
Please select screws and mounting location supporting 4 times the system weight.

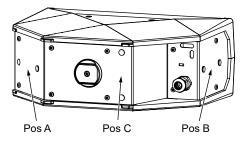
For use only by trained installers.

For use only at proper walls with adequate anchors.

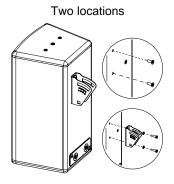
Inspect bolted assemblies periodically.

One location





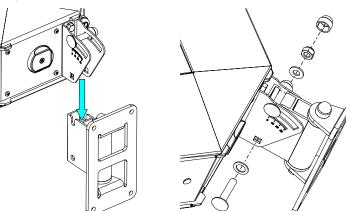
Three locations



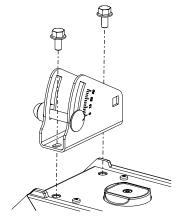
Assembly:

Separate speaker holder from wall plate. Screw the bracket to the wall (fasteners are not supplied).

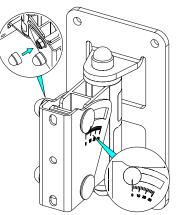
Place the speaker holder with Nexo speaker into the wall bracket. Fix by tightening bolted assembly.



Screw speaker plate to Nexo Speaker (use <u>only</u> screws provided with Nexo Speaker).



Adjust the angle with the mark. Tight the bolt and put the escutcheon.



NEXO cannot accept responsibility for accidents caused by any factor other than defects in this product itself.
Please check the web site <u>nexo-sa.com</u> for the latest update.



- Read this document before using.
- Keep this document.
- Observe all warnings and cautions.



